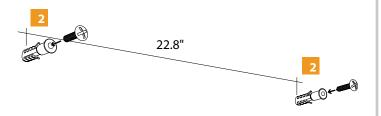
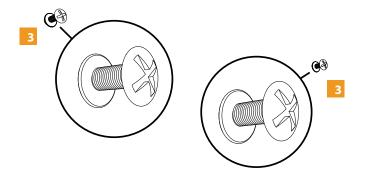
## Installation instructions for MRRT2432LED30K Mason Mirror



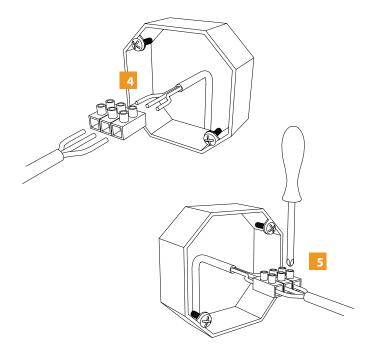
- 1 Turn off power.
- 2 Make small marks in the wall as in figure below:



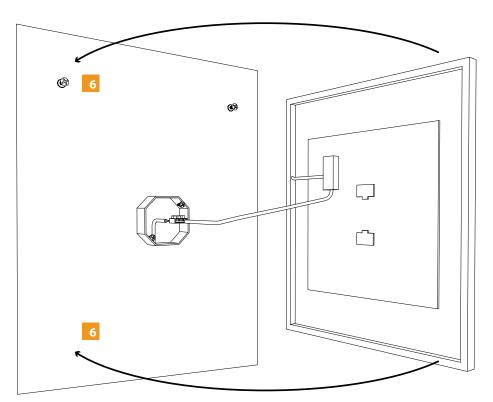
Leave a small segment of the scews outside the wall plugs.




- Wire black, white and green wires from JBox to connector.
- 5 Wire black, white and green wires from mirror driver to connector.



- 6 Mount mirror body onto screws installed in the wall.
- 7 Apply power.





**SAVE THIS INSTRUCTIONS**